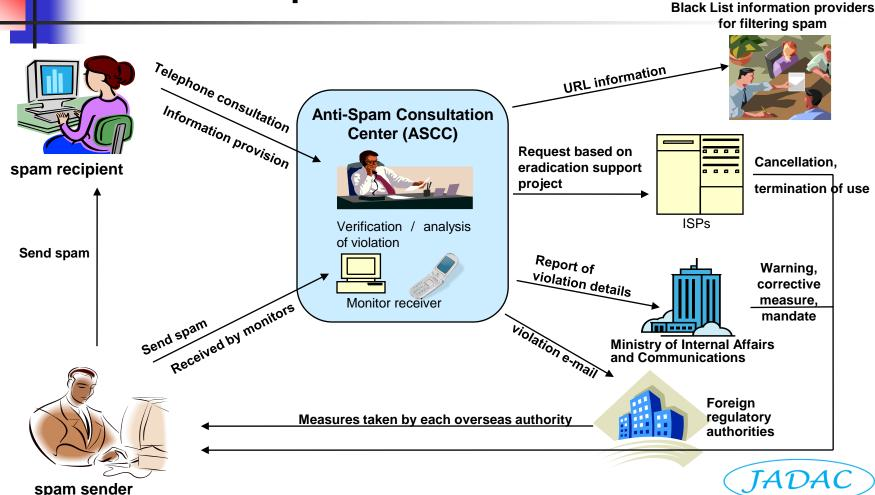


October 2009
Anti-Spam Consultation Center
Japan Data Communications Association



1. Anti-Spam Consultation Center





2. Eradication Support Project

- Started in 2005
- Joint project among government and providers
- Monitors catch spam, then report to providers
- Providers confirm, advise, alert, stop, cancel





3. Eradication Support Process

- ASCC runs monitors (fixed and mobile)
- Search for originating ISPs from header information
- Assemble spam originating ISP basis
- Report spam information to ISPs weekly and request for feedback





- Received date & time
- Sender address
- Title
- Text
- Header information
- IP address
- ISP name
- HP address
- Number of reports from users





Overall traffic

85.2% (Apr. 2005)

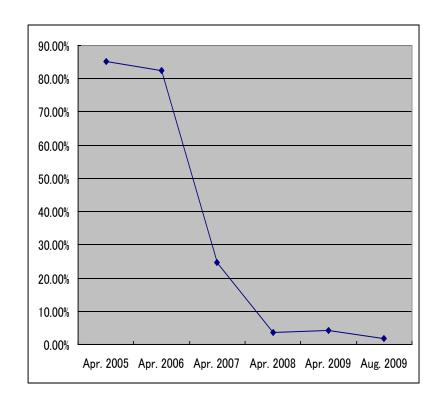
⇒ 82.6% (Apr. 2006)

 \Rightarrow 24.8% (Apr. 2007)

⇒ 3.6% (Apr. 2008)

⇒ 4.1% (Apr. 2009)

⇒ 1.9% (Aug. 2009)







Newly introduced monitors

26.4% (May 18th)

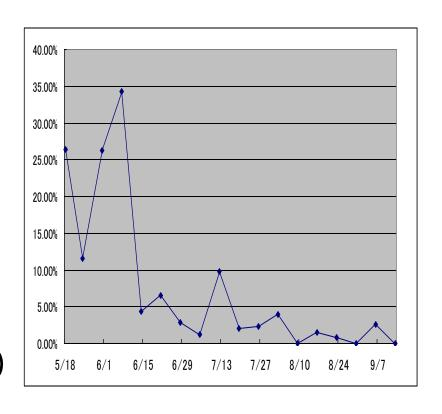
⇒ 34.3% (June 7th)

⇒ 9.7% (July 12th)

 \Rightarrow 0.0% (Aug. 9th)

 \Rightarrow 0.0% (Aug. 30th)

 \Rightarrow 0.0% (Sept. 13th)





1

7. Activities with foreign authorities

- Started in December 2007
- China, Hong Kong, Taiwan
- Sharp drop in country share

```
China 38.1\% \Rightarrow 25.0\%
```

Hong Kong
$$0.1\% \Rightarrow 0.1\%$$

Taiwan
$$2.4\% \Rightarrow 0.5\%$$



8. Call for information exchange

- Top 10 countries (67%)
 - CN, US, IN, BR, KR, PH, VN, PL, RU, ES
- Followed by next 10 countries (14%)
 - GB, CO, AR, TH, RO, DE, TR, CL, FR, IT
- Information for foreign authorities

Received date & time

Sender address

Title, Text

Header information

IP address, ISP name

HP address

Number of the same spam





9. Contact Point

- Kaoru Nishimatsu
- Manager
 Anti-Spam Consultation Center
 Japan Data Communications Association

